

# FIS H&S meeting January 2016

#### Ray Cooke

HM Principal Inspector of Health and Safety
Construction Sector Safety Team


## CDM 2015 – where are we now?



9 months in

Transitional period is over, so CDMCs now gone

What are the issues?



#### **CDM 2015 FAQs**



## FAQs on HSE website www.hse.gov.uk

- Notifications F10
- Maintenance
- Principle Designer (PD)
- Small builder
- Construction phase plan
- Self-build
- Miscellaneous



#### **CDM 2015 – ACoP or not?**




- During initial consultation on CDM 2015 proposals the question was asked whether an ACoP was needed
- C 70% said yes
- That was before the L series guidance, the 6 industry duty holder guides; smart app for H&S phase plan etc had been produced
- Though no further formal consultation was required, HSE has consulted with industry since the guidance came out
- General feeling is an ACoP is not now needed



#### **CDM 2015 – ACoP or not?**



- ACoP requires Secretary of State to sign it off, unlike guidance
- So need to be able to very much demonstrate it would add value
- If that is only added value in a small area, then why not additional guidance to cover any such gaps
- Paper to CONIAC. TUs strongly opposed
- Still to resolve issues and paper to HSE Board



#### Refurbishment initiative



- Autumn refurbishment initiative
- Different from previous in that industry organisations more closely involved this time
- Liaison with relevant trade bodies, including FIS, to raise profile and see whether those bodies could identify common factors and offer advice to members



#### Refurbishment initiative



- Number of inspections 2274 (up13%)
- Number of sites where NoCs served - 887 (up 28%)
- Number of sites where Notices served - 441 (up 23%)
- Number PNs 432 (up 38%)
- Number INs 260 (up 11%)
- Number of NoCs 983 (up 31%)







#### **Enforcement ratios**

2014/15 2015/16

**NoCs/site** 1:3 1:2

Notices/site 1:5 1:4

Better HSE targeting or poorer industry standards?







#### **Breakdown of Notices 2015/16**

|     | health (%) | safety (%) |
|-----|------------|------------|
| PNs | 12         | 88         |
| INs | 58         | 42         |



#### **OH** enforcement 2015

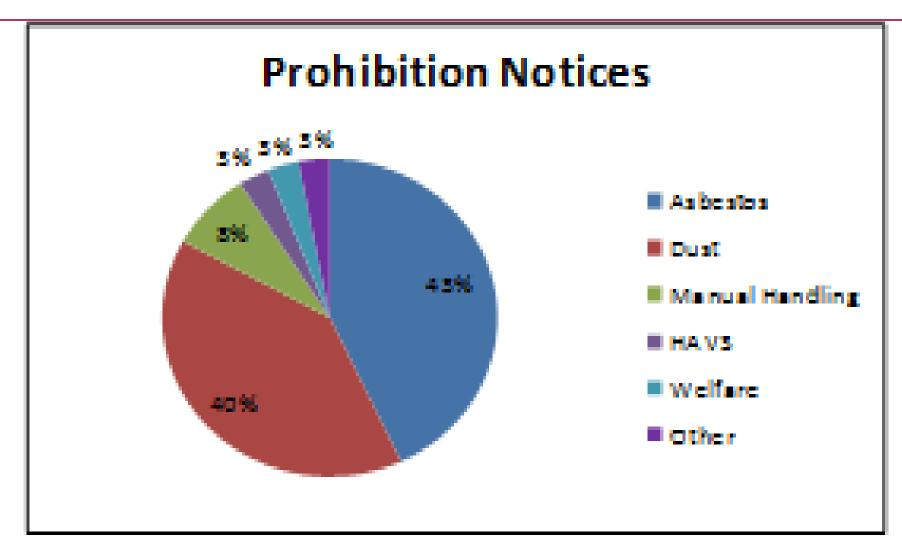


- No detailed picture hard to pull off our databases
- Though no precise figures we can get some idea from initiatives (such as refurbishment)



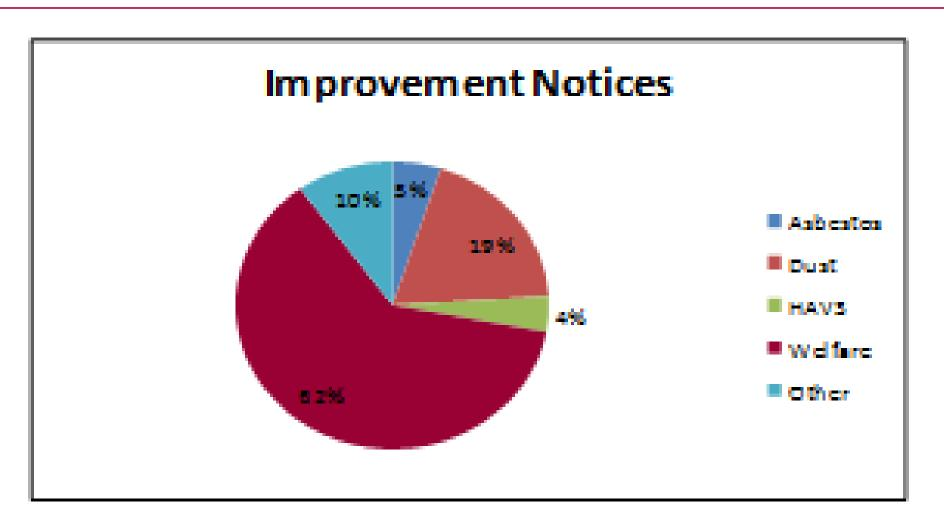
### Refurbishment initiative 2015/16





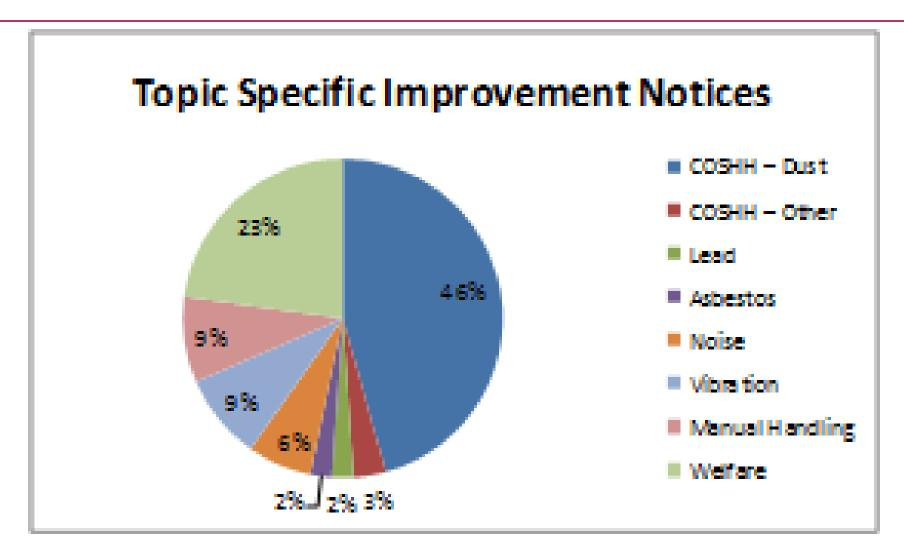
### Refurbishment initiative 2015/16





#### **Health initiative 2014/15**









Clear from the health and refurbishment initiatives, from general site visits and from the annual H&S statistics for construction 2014/15 – further cultural change is needed on managing health

#### 1.7 million working days lost

